

# Community Relations Committee Meeting FY25- 2<sup>nd</sup> Quarter



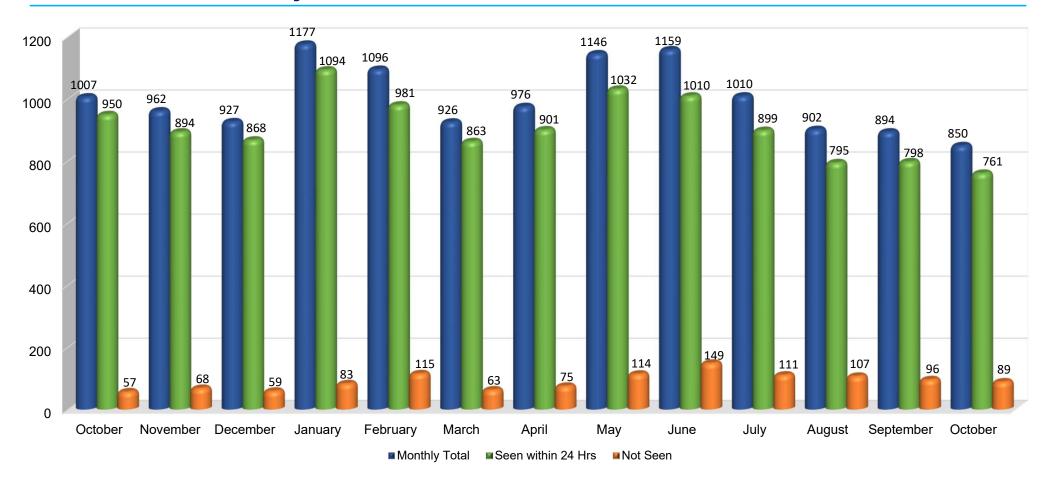
# **Quality Measures- 2024 YTD**

Quality Measure Description	Rate	Peer Rate	Quality Rate
Breast Cancer Screening	74%	69%	Pass
Cervical Cancer Screening	48%	50%	Pass
Colon Cancer Screening	47%	49%	Pass
Comprehensive Diabetes Care: HbA1c Good-Control- Rate less than 8%	51%	49%	Pass
Controlling High Blood Pressure	61%	56%	Pass
Antidepressant Medication Management	71%	68%	Pass
Appropriate testing for Pharyngitis	61%	60%	Pass

Rates must be within 2 Standard Deviation of the average Peer



### **Access: Same Day**





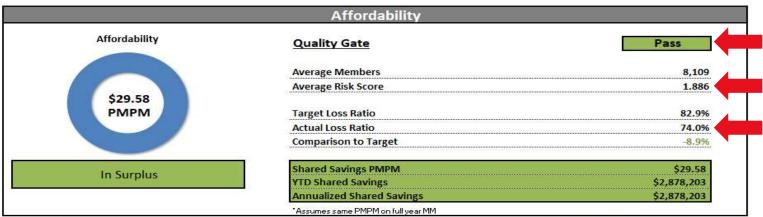
#### MEMORIAL HEALTHCARE SYSTEM





#### myBlue Performance Report - Group Summary

Memorial Healthcare System #98189



202301 to 202312 with 6 months of runout

Quality performance metrics for the quality gate are compared to the entire myBlue population

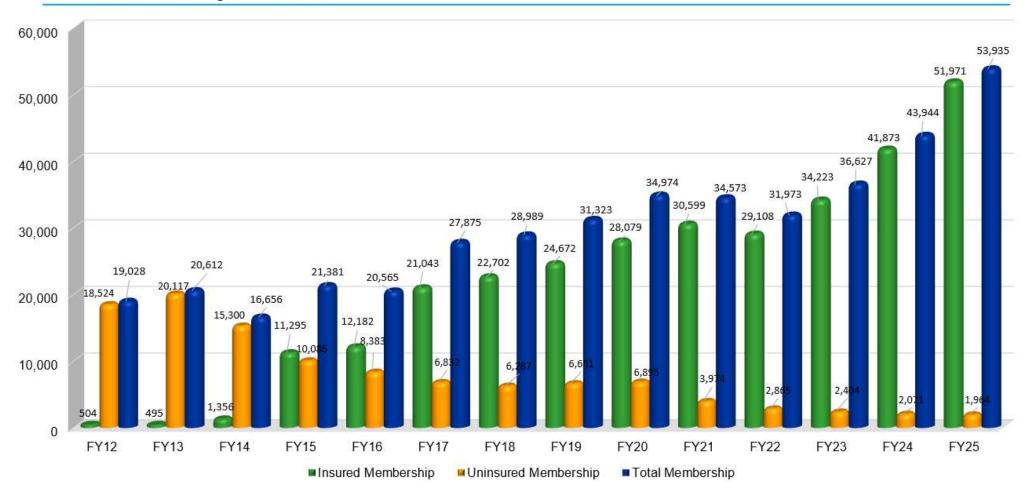
To see more detailed data, visit the [Summary - Affordability] sheet, or click here,







### **Membership Trend**









#### HOSPITAL CONTRIBUTION MARGIN

			Rep	oorting - FY 2025	Ma	y YTD												
FY 2016		FY 2017		FY 2018		FY 2019		FY 2020		FY 2021		FY 2022		FY 2023		FY 2024		FY2025P
11,545		16,443		22,702		25,975		28,161		31,147		29,108		35,632		41,873		50,201
8,383		7,148		6,287		6,651		6 <mark>,89</mark> 5	15 59	3,974		2,852		2,404	Ĺ	2,071		2,029
\$ (14,284,641)	\$	(14,441,594)	\$	( <mark>9,871,536)</mark>	\$	(7,826,742)	\$	(7,777,771)	\$	(6,710,838)	\$	(5,701,620)	\$	(1,345,791)	\$	(7,796,209)	\$	(11,193,405)
FY 2016		FY 2017		FY 2018		FY 2019		FY 2020		FY 2021		FY 2022		FY 2023		FY 2024		FY2025P
\$ 4,251,891	\$	5,471,001	\$	8,833,901	\$	7,311,497	\$	9,608,708	\$	13,535,505	\$	8,480,745	\$	3,626,522	\$	18,126,381	\$	24,774,540
\$ 524,292	\$	911,085	\$	941,313	\$	1,018,257	\$	1,602,463	\$	761,851	\$	553,374	\$	235,772	\$	1,499,945	\$	3,009,120
\$ 1,198,741	\$	1,216,462	\$	1,352,789	\$	1,282,956	\$	1,325,720	\$	1,050,308	\$	1,183,416	\$	1,008,551	\$	3,175,443	\$	3,377,484
\$ 4,440,310	\$	3,137,644	\$	3,808,900	\$	4,799,372	\$	7,693,231	\$	10,852,364	\$	8,345,577	\$	6,189,785	\$	20,483,943	\$	31,171,860
\$ 10,415,234	\$	10,736,192	\$	14,936,903	\$	14,412,082	\$	20,230,122	\$	26,200,028	\$	18,563,112	\$	11,060,630	\$	43,285,712	\$	62,333,004
\$	11,545 8,383 \$ (14,284,641) FY 2016 \$ 4,251,891 \$ 524,292 \$ 1,198,741 \$ 4,440,310	11,545 8,383 \$ (14,284,641) \$ FY 2016 \$ 4,251,891 \$	11,545     16,443       8,383     7,148       \$ (14,284,641)     \$ (14,441,594)       FY 2016     FY 2017       \$ 4,251,891     \$ 5,471,001       \$ 524,292     \$ 911,085       \$ 1,198,741     \$ 1,216,462       \$ 4,440,310     \$ 3,137,644	FY 2016 FY 2017  11,545 16,443  8,383 7,148  \$ (14,284,641) \$ (14,441,594) \$  FY 2016 FY 2017  \$ 4,251,891 \$ 5,471,001 \$  \$ 524,292 \$ 911,085 \$  \$ 1,198,741 \$ 1,216,462 \$  \$ 4,440,310 \$ 3,137,644 \$	FY 2016         FY 2017         FY 2018           11,545         16,443         22,702           8,383         7,148         6,287           \$ (14,284,641)         \$ (14,441,594)         \$ (9,871,536)           FY 2016         FY 2017         FY 2018           \$ 4,251,891         \$ 5,471,001         \$ 8,833,901           \$ 524,292         \$ 911,085         \$ 941,313           \$ 1,198,741         \$ 1,216,462         \$ 1,352,789           \$ 4,440,310         \$ 3,137,644         \$ 3,808,900	FY 2016         FY 2017         FY 2018           11,545         16,443         22,702           8,383         7,148         6,287           \$ (14,284,641)         \$ (14,441,594)         \$ (9,871,536)           FY 2016         FY 2017         FY 2018           \$ 4,251,891         \$ 5,471,001         \$ 8,833,901         \$ 524,292           \$ 911,085         \$ 941,313         \$ 1,198,741         \$ 1,216,462         \$ 1,352,789         \$ 4,440,310         \$ 3,137,644         \$ 3,808,900         \$	11,545       16,443       22,702       25,975         8,383       7,148       6,287       6,651         \$ (14,284,641)       \$ (14,441,594)       \$ (9,871,536)       \$ (7,826,742)         FY 2016       FY 2017       FY 2018       FY 2019         \$ 4,251,891       \$ 5,471,001       \$ 8,833,901       \$ 7,311,497         \$ 524,292       \$ 911,085       \$ 941,313       \$ 1,018,257         \$ 1,198,741       \$ 1,216,462       \$ 1,352,789       \$ 1,282,956         \$ 4,440,310       \$ 3,137,644       \$ 3,808,900       \$ 4,799,372	FY 2016         FY 2017         FY 2018         FY 2019           11,545         16,443         22,702         25,975           8,383         7,148         6,287         6,651           \$ (14,284,641)         \$ (14,441,594)         \$ (9,871,536)         \$ (7,826,742)         \$           FY 2016         FY 2017         FY 2018         FY 2019           \$ 4,251,891         \$ 5,471,001         \$ 8,833,901         \$ 7,311,497         \$           \$ 524,292         \$ 911,085         \$ 941,313         \$ 1,018,257         \$           \$ 1,198,741         \$ 1,216,462         \$ 1,352,789         \$ 1,282,956         \$           \$ 4,440,310         \$ 3,137,644         \$ 3,808,900         \$ 4,799,372         \$	FY 2016         FY 2017         FY 2018         FY 2019         FY 2020           11,545         16,443         22,702         25,975         28,161           8,383         7,148         6,287         6,651         6,895           \$ (14,284,641)         \$ (14,441,594)         \$ (9,871,536)         \$ (7,826,742)         \$ (7,777,771)           FY 2016         FY 2017         FY 2018         FY 2019         FY 2020           \$ 4,251,891         \$ 5,471,001         \$ 8,833,901         \$ 7,311,497         \$ 9,608,708           \$ 524,292         \$ 911,085         \$ 941,313         \$ 1,018,257         \$ 1,602,463           \$ 1,198,741         \$ 1,216,462         \$ 1,352,789         \$ 1,282,956         \$ 1,325,720           \$ 4,440,310         \$ 3,137,644         \$ 3,808,900         \$ 4,799,372         \$ 7,693,231	FY 2016         FY 2017         FY 2018         FY 2019         FY 2020           11,545         16,443         22,702         25,975         28,161           8,383         7,148         6,287         6,651         6,895           \$ (14,284,641)         \$ (14,441,594)         \$ (9,871,536)         \$ (7,826,742)         \$ (7,777,771)         \$           FY 2016         FY 2017         FY 2018         FY 2019         FY 2020           \$ 4,251,891         \$ 5,471,001         \$ 8,833,901         \$ 7,311,497         \$ 9,608,708         \$           \$ 524,292         \$ 911,085         \$ 941,313         \$ 1,018,257         \$ 1,602,463         \$           \$ 1,198,741         \$ 1,216,462         \$ 1,352,789         \$ 1,282,956         \$ 1,325,720         \$           \$ 4,440,310         \$ 3,137,644         \$ 3,808,900         \$ 4,799,372         \$ 7,693,231         \$	FY 2016         FY 2017         FY 2018         FY 2019         FY 2020         FY 2021           11,545         16,443         22,702         25,975         28,161         31,147           8,383         7,148         6,287         6,651         6,895         3,974           \$ (14,284,641)         \$ (14,441,594)         \$ (9,871,536)         \$ (7,826,742)         \$ (7,777,771)         \$ (6,710,838)           FY 2016         FY 2017         FY 2018         FY 2019         FY 2020         FY 2021           \$ 4,251,891         \$ 5,471,001         \$ 8,833,901         \$ 7,311,497         \$ 9,608,708         \$ 13,535,505           \$ 524,292         \$ 911,085         \$ 941,313         \$ 1,018,257         \$ 1,602,463         \$ 761,851           \$ 1,198,741         \$ 1,216,462         \$ 1,352,789         \$ 1,282,956         \$ 1,325,720         \$ 1,050,308           \$ 4,440,310         \$ 3,137,644         \$ 3,808,900         \$ 4,799,372         \$ 7,693,231         \$ 10,852,364	FY 2016         FY 2017         FY 2018         FY 2019         FY 2020         FY 2021           11,545         16,443         22,702         25,975         28,161         31,147           8,383         7,148         6,287         6,651         6,895         3,974           \$ (14,284,641)         \$ (14,441,594)         \$ (9,871,536)         \$ (7,826,742)         \$ (7,777,771)         \$ (6,710,838)         \$           FY 2016         FY 2017         FY 2018         FY 2019         FY 2020         FY 2021           \$ 4,251,891         \$ 5,471,001         \$ 8,833,901         \$ 7,311,497         \$ 9,608,708         \$ 13,535,505         \$           \$ 524,292         \$ 911,085         \$ 941,313         \$ 1,018,257         \$ 1,602,463         \$ 761,851         \$           \$ 1,198,741         \$ 1,216,462         \$ 1,352,789         \$ 1,282,956         \$ 1,325,720         \$ 1,050,308         \$           \$ 4,440,310         \$ 3,137,644         \$ 3,808,900         \$ 4,799,372         \$ 7,693,231         \$ 10,852,364         \$	FY 2016         FY 2017         FY 2018         FY 2019         FY 2020         FY 2021         FY 2022           11,545         16,443         22,702         25,975         28,161         31,147         29,108           8,383         7,148         6,287         6,651         6,895         3,974         2,852           \$ (14,284,641)         \$ (14,441,594)         \$ (9,871,536)         \$ (7,826,742)         \$ (7,777,771)         \$ (6,710,838)         \$ (5,701,620)           FY 2016         FY 2017         FY 2018         FY 2019         FY 2020         FY 2021         FY 2022           \$ 4,251,891         \$ 5,471,001         \$ 8,833,901         \$ 7,311,497         \$ 9,608,708         \$ 13,535,505         \$ 8,480,745           \$ 524,292         \$ 911,085         \$ 941,313         \$ 1,018,257         \$ 1,602,463         \$ 761,851         \$ 553,374           \$ 1,198,741         \$ 1,216,462         \$ 1,352,789         \$ 1,282,956         \$ 1,325,720         \$ 1,050,308         \$ 1,183,416           \$ 4,440,310         \$ 3,137,644         \$ 3,808,900         \$ 4,799,372         \$ 7,693,231         \$ 10,852,364         \$ 8,345,577	FY 2016         FY 2017         FY 2018         FY 2019         FY 2020         FY 2021         FY 2022           11,545         16,443         22,702         25,975         28,161         31,147         29,108           8,383         7,148         6,287         6,651         6,895         3,974         2,852           \$ (14,284,641)         \$ (14,441,594)         \$ (9,871,536)         \$ (7,826,742)         \$ (7,777,771)         \$ (6,710,838)         \$ (5,701,620)         \$           FY 2016         FY 2017         FY 2018         FY 2019         FY 2020         FY 2021         FY 2022           \$ 4,251,891         \$ 5,471,001         \$ 8,833,901         \$ 7,311,497         \$ 9,608,708         \$ 13,535,505         \$ 8,480,745         \$           \$ 524,292         \$ 911,085         \$ 941,313         \$ 1,018,257         \$ 1,602,463         \$ 761,851         \$ 553,374         \$           \$ 1,198,741         \$ 1,216,462         \$ 1,352,789         \$ 1,282,956         \$ 1,325,720         \$ 1,050,308         \$ 1,183,416         \$           \$ 4,440,310         \$ 3,137,644         \$ 3,808,900         \$ 4,799,372         \$ 7,693,231         \$ 10,852,364         \$ 8,345,577         \$	FY 2016         FY 2017         FY 2018         FY 2019         FY 2020         FY 2021         FY 2022         FY 2023           11,545         16,443         22,702         25,975         28,161         31,147         29,108         35,632           8,383         7,148         6,287         6,651         6,895         3,974         2,852         2,404           \$ (14,284,641)         \$ (14,441,594)         \$ (9,871,536)         \$ (7,826,742)         \$ (7,777,771)         \$ (6,710,838)         \$ (5,701,620)         \$ (1,345,791)           \$ (14,284,641)         \$ (14,441,594)         \$ (9,871,536)         \$ (7,826,742)         \$ (7,777,771)         \$ (6,710,838)         \$ (5,701,620)         \$ (1,345,791)           \$ (14,284,641)         \$ (14,441,594)         \$ (9,871,536)         \$ (7,826,742)         \$ (7,777,771)         \$ (6,710,838)         \$ (5,701,620)         \$ (1,345,791)           \$ (14,284,641)         \$ (14,441,594)         \$ (9,871,536)         \$ (7,826,742)         \$ (7,777,771)         \$ (6,710,838)         \$ (5,701,620)         \$ (1,345,791)           \$ (14,284,641)         \$ (14,441,594)         \$ (9,871,536)         \$ (7,826,742)         \$ (7,777,771)         \$ (6,710,838)         \$ (5,701,620)         \$ (1,345,791)           \$ (14,284,641)         \$ (14,284,641	FY 2016         FY 2017         FY 2018         FY 2019         FY 2020         FY 2021         FY 2022         FY 2023           11,545         16,443         22,702         25,975         28,161         31,147         29,108         35,632           8,383         7,148         6,287         6,651         6,895         3,974         2,852         2,404           \$ (14,284,641)         \$ (14,441,594)         \$ (9,871,536)         \$ (7,826,742)         \$ (7,777,771)         \$ (6,710,838)         \$ (5,701,620)         \$ (1,345,791)         \$           FY 2016         FY 2017         FY 2018         FY 2019         FY 2020         FY 2021         FY 2022         FY 2023           \$ 4,251,891         \$ 5,471,001         \$ 8,833,901         \$ 7,311,497         \$ 9,608,708         \$ 13,535,505         \$ 8,480,745         \$ 3,626,522         \$           \$ 524,292         \$ 911,085         \$ 941,313         \$ 1,018,257         \$ 1,602,463         \$ 761,851         \$ 553,374         \$ 235,772         \$           \$ 1,198,741         \$ 1,216,462         \$ 1,352,789         \$ 1,282,956         \$ 1,325,720         \$ 1,050,308         \$ 1,183,416         \$ 1,008,551         \$           \$ 4,440,310         \$ 3,137,644         \$ 3,808,900         <	FY 2016         FY 2017         FY 2018         FY 2019         FY 2020         FY 2021         FY 2022         FY 2023         FY 2024           11,545         16,443         22,702         25,975         28,161         31,147         29,108         35,632         41,873           8,383         7,148         6,287         6,651         6,895         3,974         2,852         2,404         2,071           \$ (14,284,641)         \$ (14,441,594)         \$ (9,871,536)         \$ (7,826,742)         \$ (7,777,771)         \$ (6,710,838)         \$ (5,701,620)         \$ (1,345,791)         \$ (7,796,209)           FY 2016         FY 2017         FY 2018         FY 2019         FY 2020         FY 2021         FY 2022         FY 2023         FY 2024           \$ 4,251,891         \$ 5,471,001         \$ 8,833,901         \$ 7,311,497         \$ 9,608,708         \$ 13,535,505         \$ 8,480,745         \$ 3,626,522         \$ 18,126,381           \$ 524,292         \$ 911,085         \$ 941,313         \$ 1,018,257         \$ 1,602,463         \$ 761,851         \$ 553,374         \$ 235,772         \$ 1,499,945           \$ 1,198,741         \$ 1,216,462         \$ 1,352,789         \$ 1,282,956         \$ 1,325,720         \$ 1,050,308         \$ 1,183,416         \$ 1,008,551	FY 2016         FY 2017         FY 2018         FY 2019         FY 2020         FY 2021         FY 2022         FY 2023         FY 2024           11,545         16,443         22,702         25,975         28,161         31,147         29,108         35,632         41,873           8,383         7,148         6,287         6,651         6,895         3,974         2,852         2,404         2,071           \$ (14,284,641)         \$ (14,441,594)         \$ (9,871,536)         \$ (7,826,742)         \$ (7,777,771)         \$ (6,710,838)         \$ (5,701,620)         \$ (1,345,791)         \$ (7,796,209)         \$           FY 2016         FY 2017         FY 2018         FY 2019         FY 2020         FY 2021         FY 2022         FY 2023         FY 2024           \$ 4,251,891         \$ 5,471,001         \$ 8,833,901         \$ 7,311,497         \$ 9,608,708         \$ 13,535,505         \$ 8,480,745         \$ 3,626,522         \$ 18,126,381         \$           \$ 524,292         \$ 911,085         \$ 941,313         \$ 1,018,257         \$ 1,602,463         \$ 761,851         \$ 553,374         \$ 235,772         \$ 1,499,945         \$           \$ 1,198,741         \$ 1,216,462         \$ 1,352,789         \$ 1,282,956         \$ 1,325,720         \$ 1,050,308

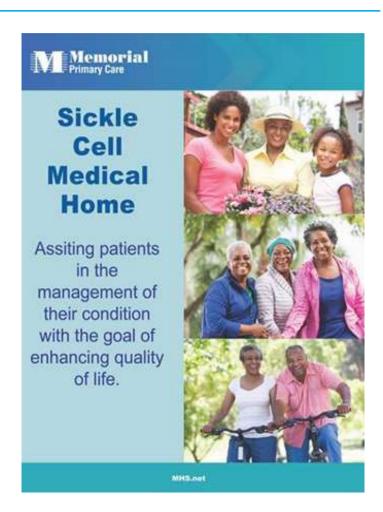
Hospital Direct Margin - Uninsured	FY 2016		FY 2017		FY 2018		FY 2019		FY 2020	FY 2021	FY 2022	FY 2	2023	FY 2024	FY	Y2025P
Inpatient	\$ (4,496,987)	\$	(4,596,377)	\$	(5,090,440)	\$	(5,339,946)	\$	(6,826,754)	\$ (5,358,471)	\$ (3,475,313) \$	(3	3,237,995)	\$ (2,806,571) \$		(3,001,284)
Observation	\$ (1,493,282) \$	\$	(1,357,191)	\$	(1,125,553)	\$	(1,805,106)	\$	(2,074,640)	\$ (1,065,354)	\$ (1,063,131) \$	(1	1,119,265)	\$ (1,019,944) \$		(1,073,412)
Emergency	\$ (846,380)	\$	(859,452)	\$	(877,222)	\$	(951,863)	\$	(1,237,914)	\$ (833,020)	\$ (783,191) \$		(584,221)	\$ (578,857) \$		(532,404)
Outpatient	\$ (5,824,125) \$	\$	(5,297,844)	\$	(5,178,465)	\$	(5,585,948)	\$	(5,591,794)	\$ (4,537,504)	\$ (3,671,916) \$	(3	3,290,488)	\$ (3,494,070) \$		(3,203,820)
Total Hospital Direct Margin - Uninsured	\$ (12,660,774)	\$	(12,110,864)	\$ (	(12,271,680)	\$ (	[13,682,863]	\$ (	(15,731,102)	\$ (11,794,349)	\$ (8,993,551) \$	(8,	231,969)	\$ (7,899,442) \$	(	(7,810,920)
Net of Insured vs. Uninsured	\$ (2,245,540)	\$	(1,374,672)	\$	2,665,223	\$	729,219	\$	4,499,020	\$ 14,405,679	\$ 9,569,561 \$	2,	828,661	\$ 35,386,270 \$	5	54,522,084

Margin = Total Direct Cost - Total Payment



### **MHS Sickle Cell Medical Home**

- Awarded a \$1.9 million grant 2024-2025 Sickle Cell Disease (SCD) Research and Treatment Program: FDOH Office of Minority Health.
- This funding supports initiatives in psychiatric care, therapy, transportation,, community-based peer services, and SCD education programs for caregivers and equipment (15 PCA pumps).





## **Severe Maternal Mortality Telehealth Program**

The program is funded by Florida Department of Health's Office of Minority Health and supports pregnant and postpartum women who are diagnosed with chronic care condition using Telehealth.


Referred to OB Navigator: 1,967

Enrolled & Educated: 705

BP Cuffs distributed: 432

Transmitted BP readings timely: 317

Completed their postpartum visit: 359



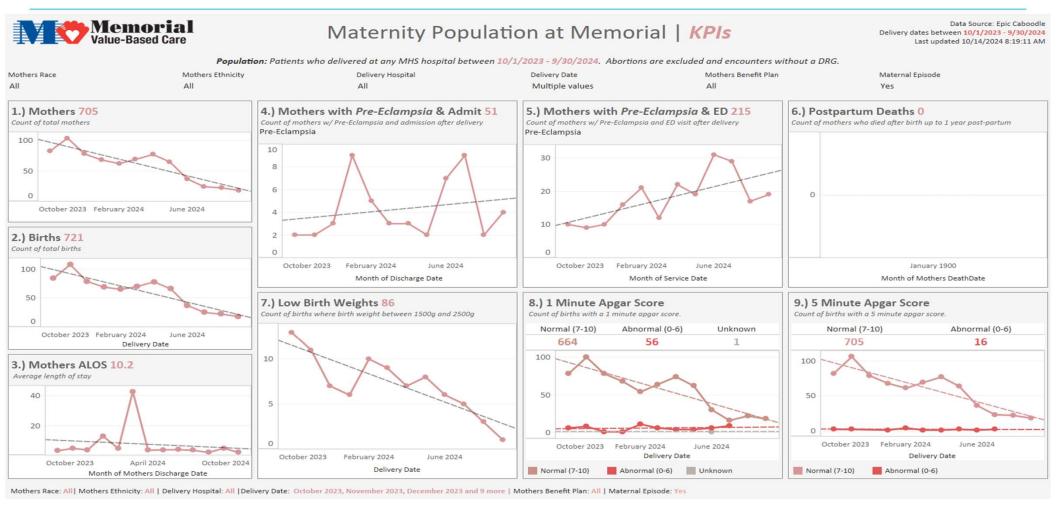
754-971-7780

Did you know? Memorial has an OB HTN Navigator that provides outreach to pregnant women of color after a Emergency Room visit because of a documented BP greater than or equal to 140/90 to ensure timely prenatal care





# **Severe Maternal Mortality Telehealth Program**





## **New Pediatric Mobile Van- Update**



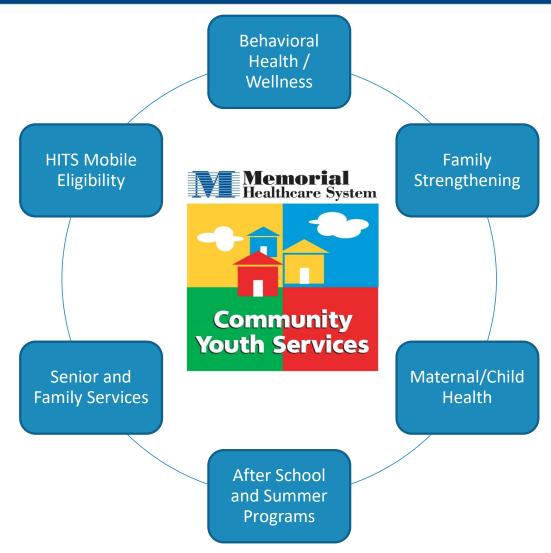
### MEMORIAL HEALTHCARE SYSTEM





**Commitment to Community Health** 







### **Community Services**

#### **Behavioral Health Services**

- Substance abuse and mental health prevention
- Homeless Veterans services
- Juvenile delinguency/diversion
- Homeless Veterans program
- Intensive OP mental health wraparound program
- Pregnancy prevention curriculum
- · Youth aging out of foster care

#### **Family Strengthening Programs**

- · Child Welfare intervention model
- · Family preservation counseling
- In-home family systems therapy
- Kinship services
- Respite services for special needs children

#### **Maternal Child Health Services**

- Ages and stages developmental milestone assessments
- Breastfeeding and parenting training
- Healthy Start child birthing
- Mothers Overcoming Maternal Stress (MOMS)
- Healthy Families home visiting program





Total Served FY25 – Q2 12,468





#### **Afterschool/Summer Camps**

- Afterschool programs at Gulfstream Middle School (Hallandale Beach) and New Renaissance Middle School (Miramar)
- Three summer BreakSpot locations within the City of Dania Beach

#### **Senior and Family Services**

- Field outings through our senior partners centers
- Fitness, nutritional classes; arts and crafts
- · Cognitive exercise/Brain games
- ALLIES In-home case management
- Isolation prevention and intervention
- Memorial CARES (Caregivers Access to Resources, Education and Support) sessions

#### **Health Intervention Targeted Services - HITS**

- Helping patients establish a medical home
- Linking individuals with chronic health conditions to disease management programs
- Providing enrollment assistance for programs that serve large Broward populations, such as Medicaid, Medicare and KidCare



### **HITS Program**

- HITS (Health Intervention through Targeted Services) was established in 2006 due to high ER utilization of uninsured.
- HITS Goals:
  - Improve access to care by linking uninsured residents to health coverage and a medical home
  - Maximize local, state and federal resources
  - Reduce uncompensated care costs and avoidable admissions





# **Community Outreach Events**







# **Neighborhood Based (Door to Door) Operation**

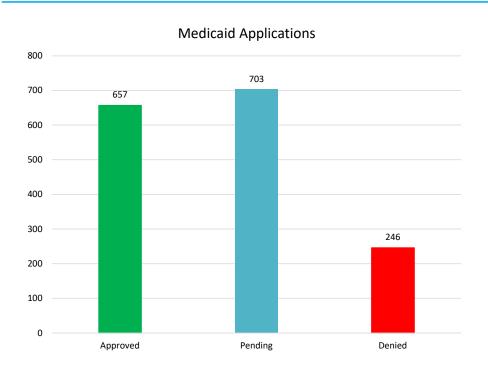


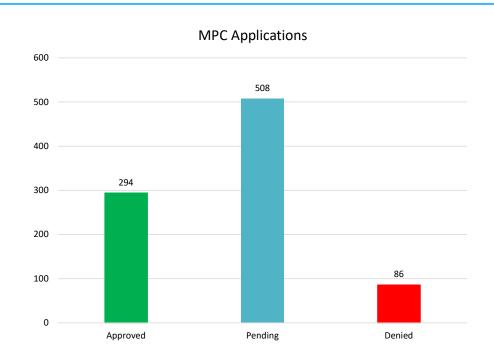






### **Your Investment Hard at Work**





- \$131,891 in approved SNAP benefits
- \$4,462,344 projected revenue from Medicaid approved patients

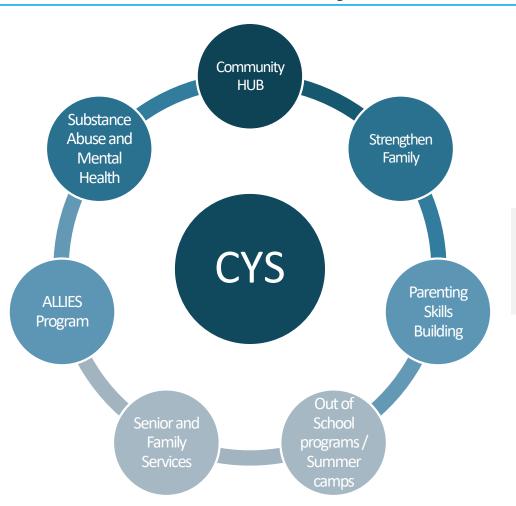




# **SDOH Community HUB Impact Update**

FY 25 - Q2

# **Memorial Community and Youth Services**





3,028

Served by the **SDOH Community HUB**  8,815

Referrals to **Community Resources**  2.9

Referrals Per Patient

As of November 11, 2024

**Community HUB** 

HUB - Helping to Uplift and Bounce Back

- Launched in August 2023
- Staffed by CYS Social Workers (4 in PY24; 8 in PY25)



### **HUB** | Value to Patients & Memorial

### **Patients**

- Improved patient outcomes
- Improved patient satisfaction
- Better connections to resources
- Improved self-management learning how to help themselves post-SDOH HUB
- Get care and help they need, when and where they need it



### Memorial

- Reduces the total cost of care
  - ☑ Increases shared savings in Value-Based Programs (~300K lives in ACOs)
    - Memorial Health Network
    - Broward Guardian
  - Decreases Memorial employee health plan spending
  - Decreases Medicare and Medicaid spending (Community benefit)
- Reduces MHS readmissions and MHS readmission penalties
- Improves access in emergency room
- Improves bed availability





### **HUB** team in action

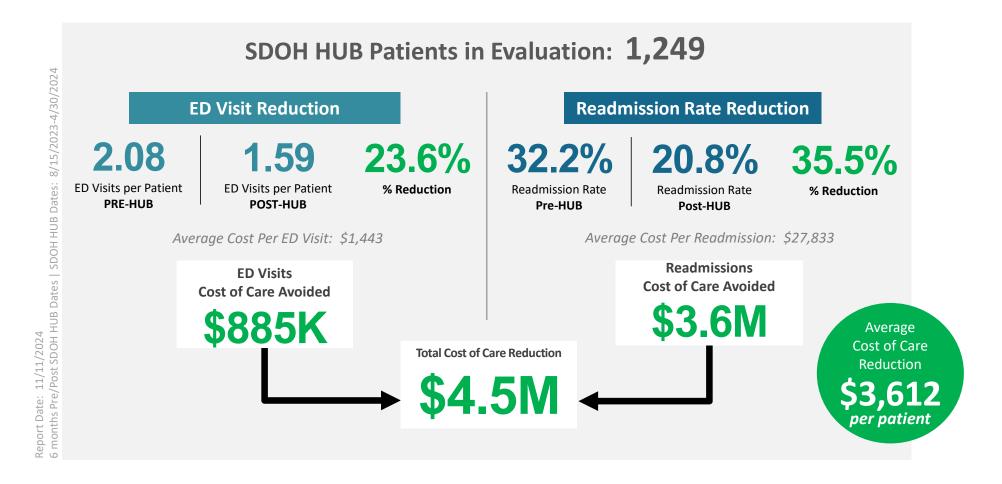








### Reducing Avoidable Services | SDOH HUB Impact







The Community Hub Whole Person Centered Care